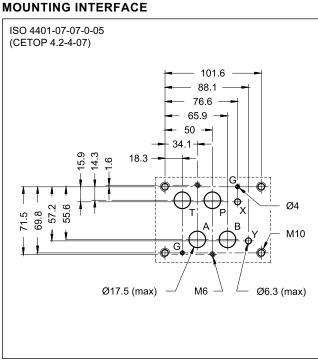




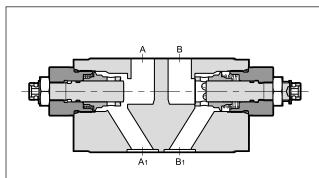
QTM7 FLOW RESTRICTOR VALVE **SERIES 20**

MODULAR VERSION ISO 4401-07

p max 350 bar Q max 300 l/min



OPERATING PRINCIPLE



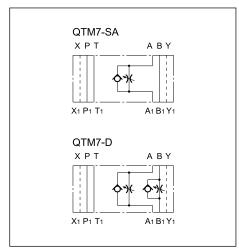
- This is a throttle check valve, in modular version. Mounting surface is according to ISO 4401-07 standards.
- It can be assembled quickly under all ISO 4401-07 modular valves without use of pipes, using suitable tierods or bolts, thus forming compact modular groups.
- It is available in two versions: for meter-out flow control in one (A port) or both actuator ports, independent.
- It is supplied with socket hex adjustment screw and locking nut. Rotate anticlockwise to increase the flow rate.

PERFORMANCES

(measured with mineral oil of viscosity 36cSt at 50°C)

Maximum operating pressure	bar	350
Maximum flow rate	l/min	300
Check valve opening pressure	bar	0,7
Ambient temperature range	°C	-25 / +80
Fluid temperature range	°C	-25 / +80
Fluid viscosity range	cSt	10 ÷ 400
Fluid contamination degree	According to ISO 4406:1999 class 20/18/15	
Recommended viscosity	cSt	25
Mass: QTM7-SA QTM7-D	kg	6.9 7

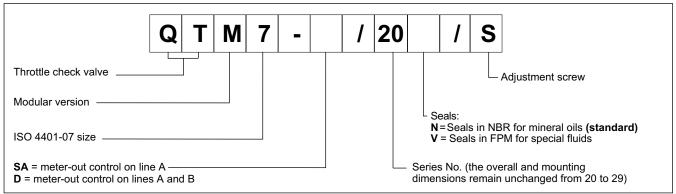
HYDRAULIC SYMBOLS



64 411/121 ED 1/2

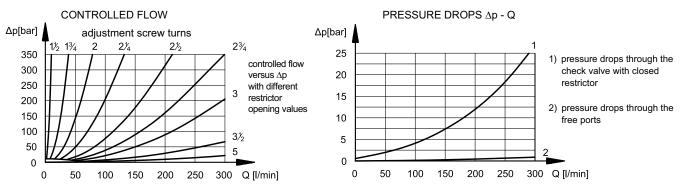


1 - IDENTIFICATION CODE



2 - CHARACTERISTIC CURVES

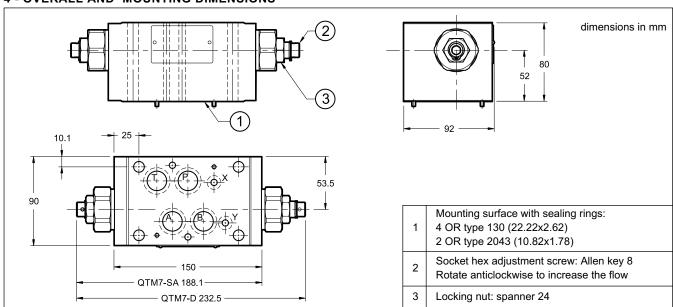
(values obtained with viscosity of 36 cSt at 50°C)



3 - HYDRAULIC FLUIDS

Use mineral oil-based hydraulic fluids HL or HM type, according to ISO 6743-4. For these fluids, use NBR seals (code N). For fluids HFDR type (phosphate esters) use FPM seals (code V). For the use of other kinds of fluid such as HFA, HFB, HFC, please consult our technical department. Using fluids at temperatures higher than 80 °C causes a faster degradation of the fluid and of the seals characteristics. The fluid must be preserved in its physical and chemical characteristics.

4 - OVERALL AND MOUNTING DIMENSIONS





DUPLOMATIC MS S.p.A.

via M. Re Depaolini 24 • 20015 PARABIAGO (MI) • ITALY tel. +39 0331.895.111 • www.duplomatic.com • e-mail: sales.exp@duplomatic.com