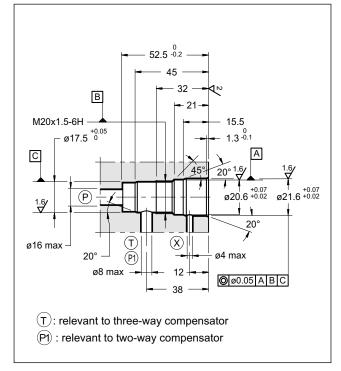
21 140/117 ED





SEAT DIMENSIONS D-10D



PERFORMANCES (working with mineral oil of viscosity of 36 cSt a 50°C)

Maximum operating pressure	bar	350
Characteristic ∆p: fixed adjustment variable adjustment	bar	4 - 8 7 ÷ 33
Maximum flow rate	l/min	40
Ambient temperature range	°C	-20 / +60
Fluid temperature range	°C	-20 / +80
Fluid viscosity range	cSt	10 ÷ 400
Fluid contamination degree	According to ISO 4406:1999 class 20/18/15	
Recommended viscosity	cSt	25
Mass:	kg	0,2
Surface treatment : electrolytic zinc covering	Fe/Zn 8/B ISO 2081	

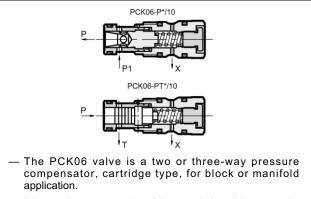
PCK06

TWO- AND THREE-WAY PRESSURE COMPENSATOR WITH FIXED OR VARIABLE ADJUSTMENT SERIES 10

CARTRIDGE TYPE

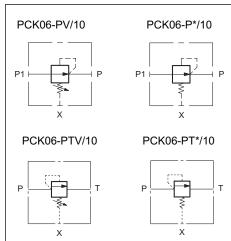
p max 350 bar Q max 40 l/min

OPERATING PRINCIPLE



- It keeps the pressure drop (characteristic Δp) between the P and the X pilot connections, at a constant level.
- It is normally used together with proportional directional valves, in order to control the flow rate independently of the pressure variations.
- The setting of the variable adjustment compensator can be varied from 7 to 33 bar; adjustment can be operated either via a countersunk hex adjustment screw, or via an adjustment knob.
- The fixed adjustment version can be supplied with a characteristic Δp setting of either 4 or 8 bar.

HYDRAULIC SYMBOLS

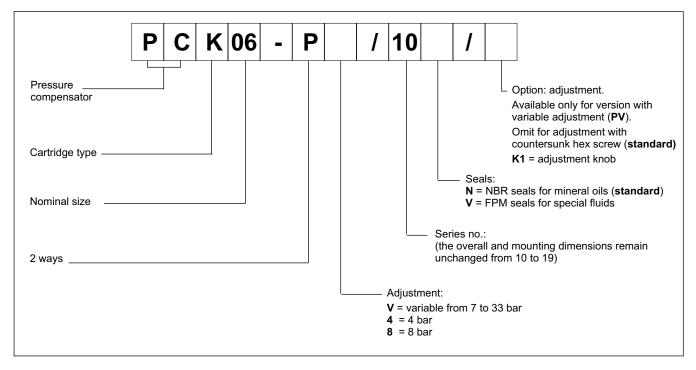


21 140/117 ED

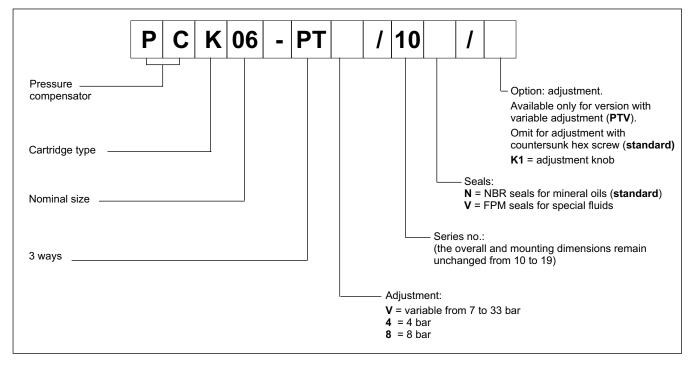


1 - IDENTIFICATION CODE

1.1 - Two-way compensator identification code



1.2 - Three-way compensator identification code

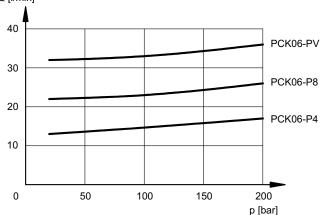


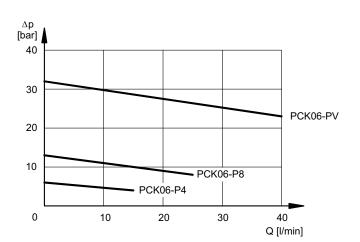


2 - CHARACTERISTIC CURVES (values obtained with viscosity of 36 cSt at 50°C)

2.1 - Two-way compensator characteristic curves

FLOW RATE - PRESSURE Q = f (p) Q [l/min]



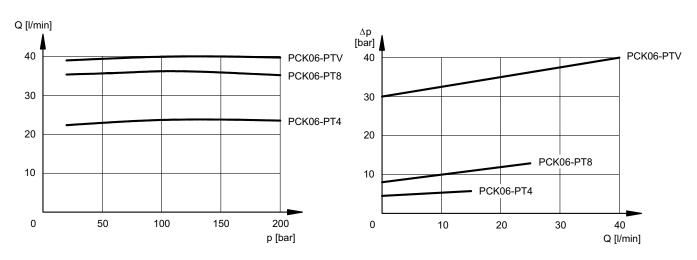


PRESSURE DROPS $\Delta p = f(Q)$

PRESSURE DROPS $\Delta p = f(Q)$

2.2 - Three-way compensator characteristic curves

FLOW RATE - PRESSURE Q = f (p)



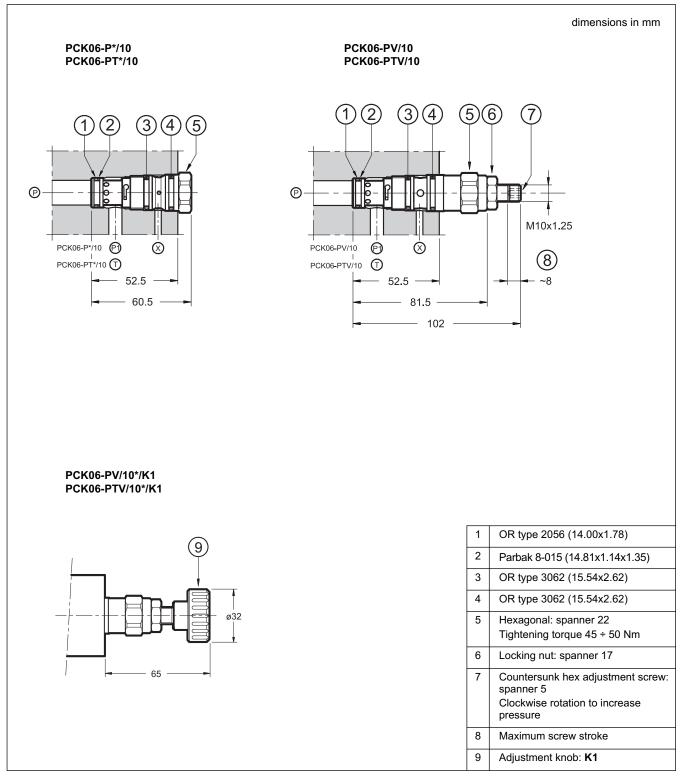
3 - HYDRAULIC FLUIDS

Use mineral oil-based hydraulic fluids HL or HM type, according to ISO 6743-4. For these fluids, use NBR seals (code N). For fluids HFDR type (phosphate esters) use FPM seals (code V). For the use of other kinds of fluid such as HFA, HFB, HFC, please consult our technical department. Using fluids at temperatures higher than 80 °C causes a faster degradation of the fluid and of the seals characteristics.

The fluid must be preserved in its physical and chemical characteristics.

PCK06 SERIES 10

4 - OVERALL AND MOUNTING DIMENSIONS





DUPLOMATIC MS S.p.A.

via M. Re Depaolini 24 • 20015 PARABIAGO (MI) • ITALY

tel. +39 0331.895.111 • www.duplomatic.com • e-mail: sales.exp@duplomatic.com