



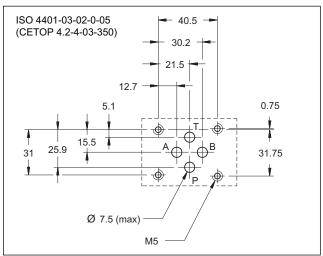
# PCM3

### TWO AND THREE-WAY PRESSURE COMPENSATOR WITH FIXED OR VARIABLE ADJUSTMENT SERIES 10

# MODULAR VERSION ISO 4401-03

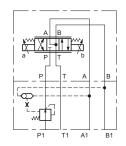
p max 350 barQ max 40 l/min

#### **MOUNTING INTERFACE**

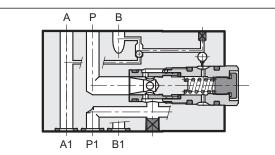


## APPLICATION EXAMPLES

Two-way compensator with fixed adjustment, combined with a proportional valve type DSE3-A\*



#### **OPERATING PRINCIPLE**

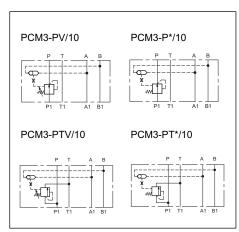


- The PCM3 valve is available as two or three-way pressure compensator, developed as modular version with mounting surface according to the ISO 4401.
- It is used together with proportional directional valves, in order to control the flow rate independently of pressure variations.
- The selection of the pilot pressure on the lines A and B is carried out automatically via a shuttle check valve built into the compensator.
- The setting of the variable adjustment compensator (characteristic Δp) can be varied from 7 to 33 bar, via a socket hex adjustment screw or an adjustment knob.
- —The fixed adjustment compensator is available with setting (characteristic  $\Delta p$ ) of 4 and 8 bar.

#### PERFORMANCES (working with mineral oil of viscosity of 36 cSt at 50°C)

Max operating pressure	bar	350
Characteristic ∆p: fixed adjustment variable adjustment	bar	4 - 8 7 ÷ 33
Max flow rate	l/min	40
Ambient temperature range	°C	-20 / +60
Fluid temperature range	°C	-20 / +80
Fluid viscosity range	cSt	10 ÷ 400
Fluid contamination degree	According to ISO 4406:1999 class 20/18/15	
Recommended viscosity	cSt	25
Mass	kg	1,5

#### HYDRAULIC SYMBOLS

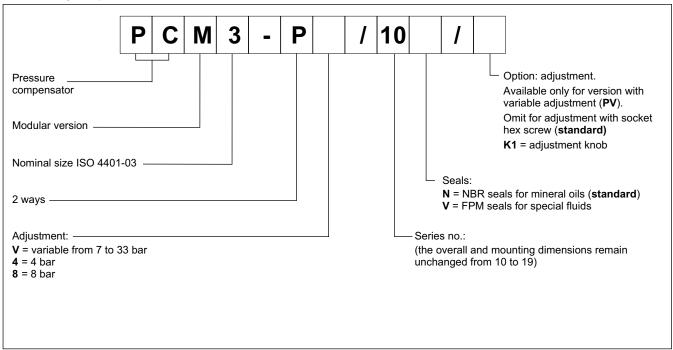


63 310/117 ED 1/4

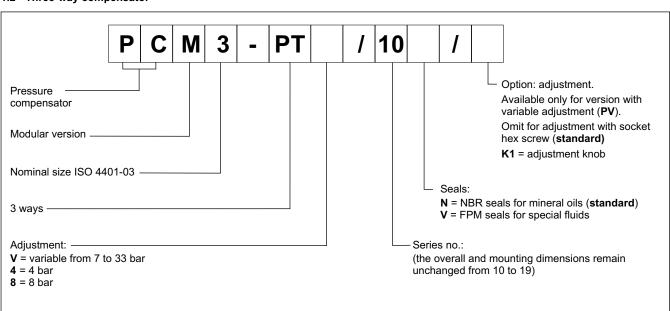
# PCM3

#### 1 - IDENTIFICATION CODE

#### 1.1 - Two-way compensator



#### 1.2 - Three-way compensator



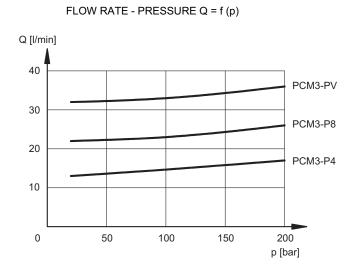
63 310/117 ED 2/4



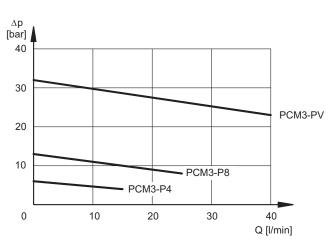
#### 2 - CHARACTERISTIC CURVES

(values obtained with viscosity of 36 cSt at 50°C)

#### 2.1 - Two-way compensator



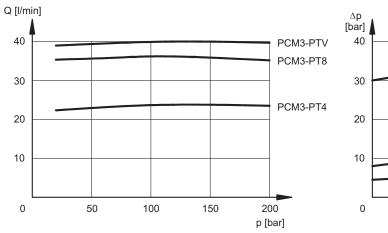
#### PRESSURE DROPS $\Delta p = f(Q)$

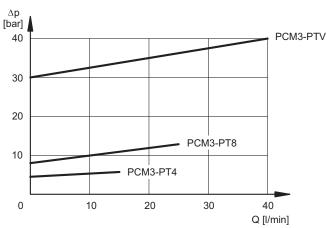


#### 2.2 - Three-way compensator









#### 3 - HYDRAULIC FLUIDS

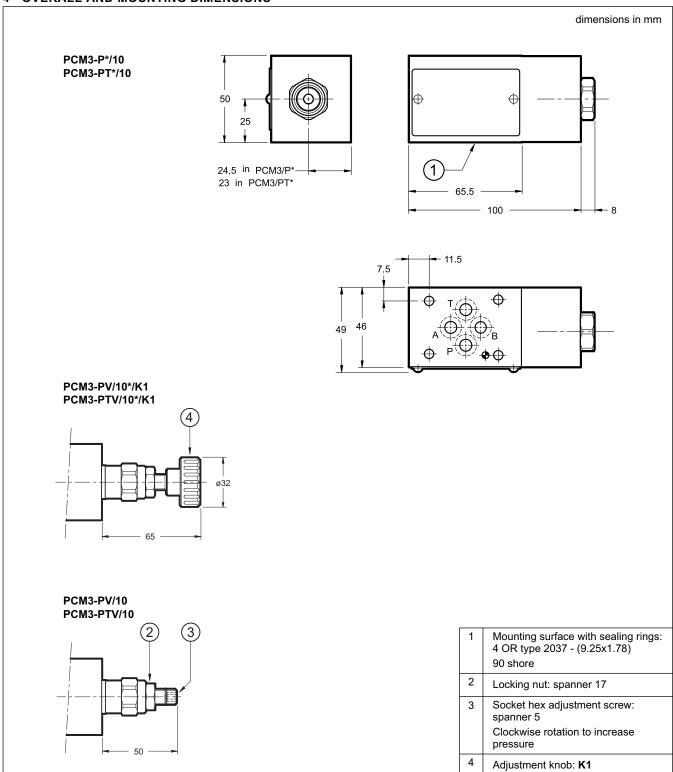
Use mineral oil-based hydraulic fluids HL or HM type, according to ISO 6743-4. With this kind of fluids, use NBR seals type (code N). With fluids HFDR type (phosphate esters) use FPM seals (code V). Using other fluid types such as HFA, HFB, HFC, please consult our technical department.

Using fluids at temperatures higher than 80 °C causes a faster degradation of the fluid itself and of the seals characteristics. The fluid must be preserved in its physical and chemical characteristics.

63 310/117 ED 3/4

## PCM3 SERIES 10

#### 4 - OVERALL AND MOUNTING DIMENSIONS





#### **DUPLOMATIC MS S.p.A.**

via M. Re Depaolini 24 • 20015 PARABIAGO (MI) • ITALY tel. +39 0331.895.111 • www.duplomatic.com • e-mail: sales.exp@duplomatic.com