

RQ**-P

UNLOADING VALVE

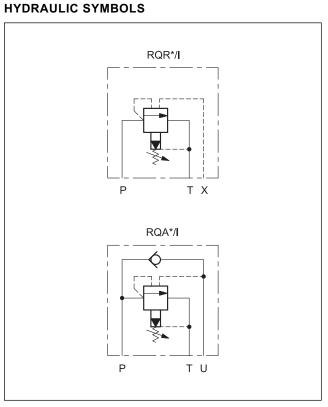
(FOR CIRCUITS WITH ACCUMULATOR)

SERIES 42

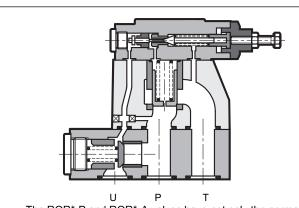
RQR*-P

RQA*-P with incorporated check valve

SUBPLATE MOUNTING



OPERATING PRINCIPLE



— The RQR*-P and RQR*-A valves have not only the normal function of relief valves or safety valves but also the characteristic of freely discharging the pump flow when the set pressure value is reached.

In order to assure this condition, the use of an accumulator that guarantees pressure in the circuit is required. The use of a check valve prevents the accumulator from discharging through the valve in the open position.

— Those valves are made with a balanced shutter main stage that has wide passages for big flows and reduced pressure drops.

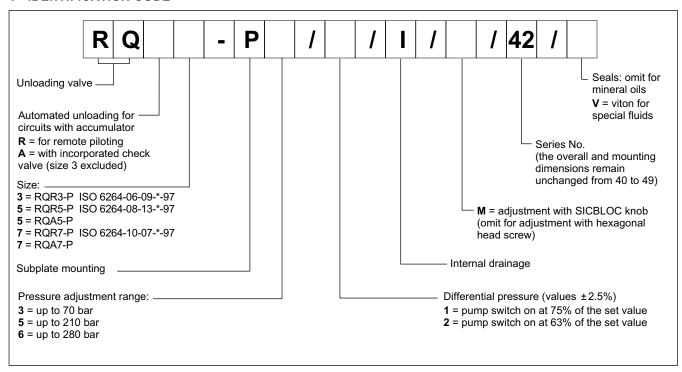
PERFORMANCES

(measured with mineral oil of viscosity 36 cSt at 50°C)

		RQR3-P	RQR5-P	RQR7-P	RQA5-P	RQA7-P		
Maximum operating pressure	bar	350						
Maximum flow rate	l/min	200	400	500	400	500		
Ambient temperature range	°C	-20 / +60						
Fluid temperature range	°C	-20 / +80						
Fluid viscosity range	cSt	10 ÷ 400						
Fluid contamination degree	According to ISO 4406:1999 class 20/18/15							
Recommended viscosity	cSt	25						
Mass	Kg	3,5	4,3	6,5	10	17		

21 410/117 ED 1/4

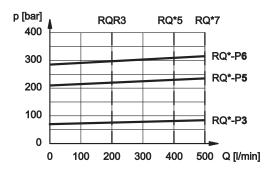
1 - IDENTIFICATION CODE



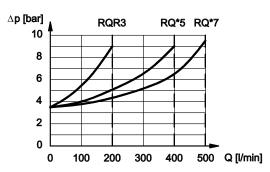
2 - CHARACTERISTIC CURVES

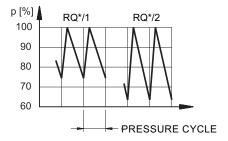
(values obtained with viscosity of 36 cSt at 50°C)

ADJUSTMENT



MINIMUM CONTROLLED PRESSURE





3 - HYDRAULIC FLUIDS

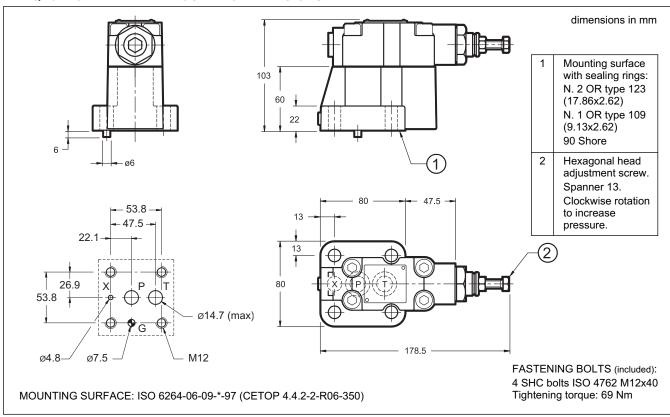
Use mineral oil-based hydraulic fluids HL or HM type, according to ISO 6743-4. For these fluids, use NBR seals. For fluids HFDR type (phosphate esters) use FPM seals (code V). For the use of other kinds of fluid such as HFA, HFB, HFC, please consult our technical department.

Using fluids at temperatures higher than 80 °C causes a faster degradation of the fluid and of the seals characteristics. The fluid must be preserved in its physical and chemical characteristics.

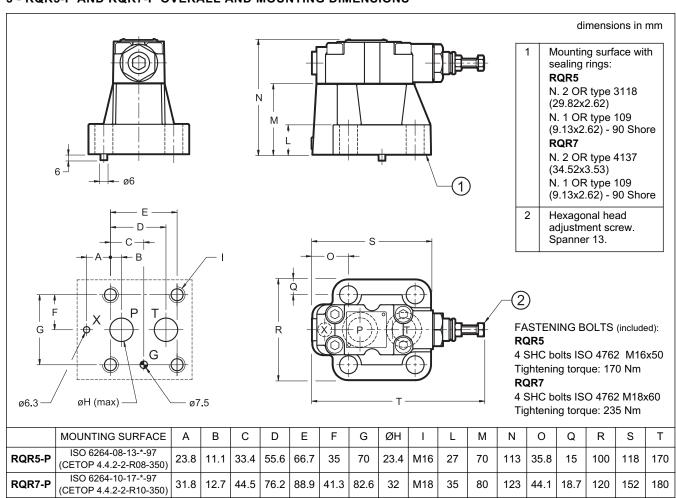
21 410/117 ED 2/4

RQ**-P

4 - RQR3-P OVERALL AND MOUNTING DIMENSIONS



5 - RQR5-P AND RQR7-P OVERALL AND MOUNTING DIMENSIONS

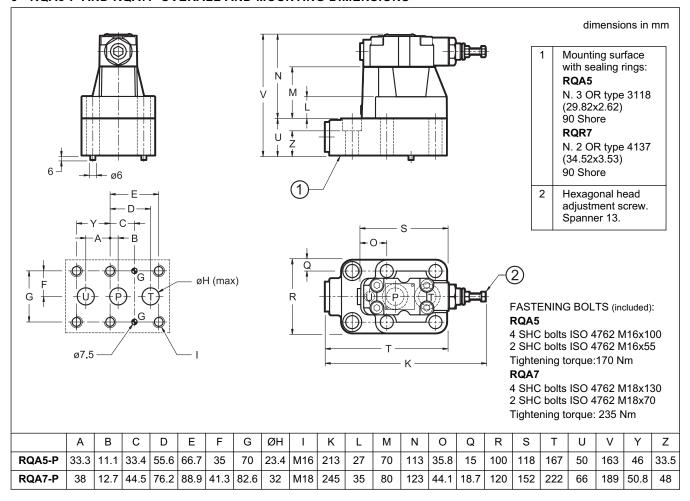


21 410/117 ED 3/4



RQ**-P

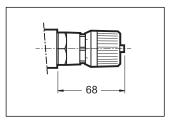
6 - RQA5-P AND RQA7P OVERALL AND MOUNTING DIMENSIONS



7 - ADJUSTMENT KNOB

The valves can be equipped with a SICBLOC adjustment knob. To operate it, push and rotate at the same time.

To request this option, add \boldsymbol{M} (see paragraph 1) in the proper square.



8 - SUBPLATES

(see catalogue 51 000)

	RQR3-P	RQR5-P	RQR7-P	RQA5-P	RQA7-P
Туре	PMRQ3-AI4G rear ports	PMRQ5-AI5G rear ports	PMRQ7-AI7G rear ports	PMRQA5-Al5G rear ports	PMRQA7-AI7G rear ports
P, T, U ports dimensions	P: 1/2" BSP T: 3/4" BSP	1" BSP	1" 1/4 BSP	3/4" BSP	1" 1/4 BSP
X port dimension	1/4" BSP	1/4" BSP	1/4" BSP	-	-



DUPLOMATIC MS S.p.A.

via M. Re Depaolini 24 • 20015 PARABIAGO (MI) • ITALY tel. +39 0331.895.111 • www.duplomatic.com • e-mail: sales.exp@duplomatic.com